Health TechNet Conference

Washington D. C. 2.15.2008



HealthSpring

Medicare Advantage
Six States – 150,000 Members
Founded 2000
NYSE 2006
2007 = \$1.5 Billion



HEALTHCARE as WE KNOW IT

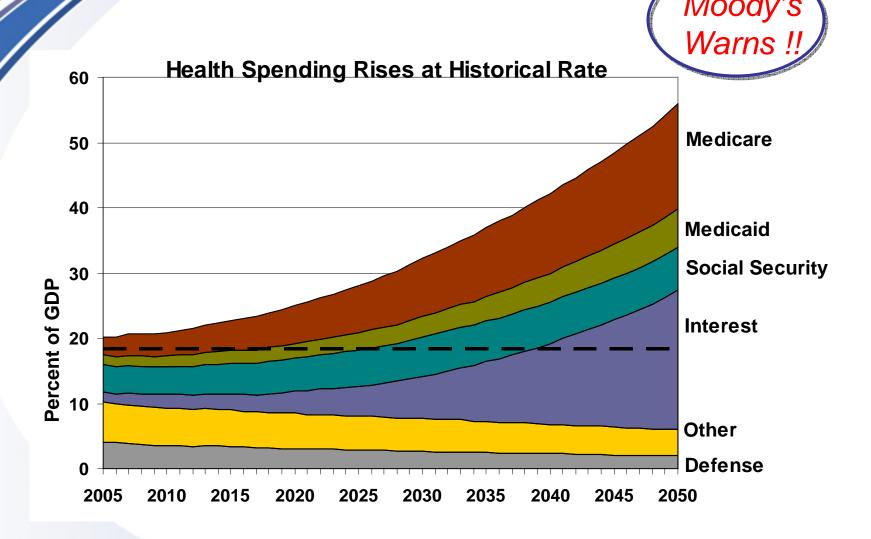
IS NOT

SUSTAINABLE

FINANCIALLY / CLINICALLY



Really Overdrawn








BOTH are ESSENTIAL





DRIVERS

- Demand for quality, efficiency, consistency, service, and understanding
 - CMS
 - Bridges to Excellence
 - Robert Woods Johnson Survey
- Consumer Demand
- Transparency



P4Q Head Winds

- Reimbursement = "running the squirrel cage"
- Systems
- Population Management
- Investment
 - Physician Practice
 - Payer
- Operational Burden



CORE PRINCIPLES

- Non-arbitrary
- Transparent
- Fair
- Evidence Based
- Appropriate Relevant



GOALS

- Engage Physician Partners
- Invest in the long term health of our members
- Provide improved consistency and quality of care

<u>EXPOSE</u>

Systems – Population Management Information Technology



OPPORTUNITY

- LEARN the <u>FUTURE</u> with a PARTNER and a % of your patients
- Improve the <u>Quality</u> and <u>Consistency</u> of <u>Care</u> delivered
- Improve the <u>Patient's</u> long term <u>Health</u>
- Understand and use <u>Systems</u> to enhance the care of your patients



PAY for QUALITY AT A GLANCE

- **PHYSICIAN** DRIVEN METRICS
- **CONSENSUS** BASED IMPROVEMENT
- CHART / HYBRID DATA
- PROVIDE and FUND ALL SUPPORT
 INCLUDING an ONSITE CLINIC NURSE
- PROVIDE & FUND DATA MANAGEMENT
 - DISEASE REGISTRIES
 - ASCENDER



AT A GLANCE

- FLEXIBLE BONUS STRUCTURE
- VALUE METRIC
 - PATIENT SATISFACTION
 - PATIENT EDUCATION and UNDERSTANDING of THEIR DISEASE and TREATMENT
- PHYSICIAN ADVISORY COMM.



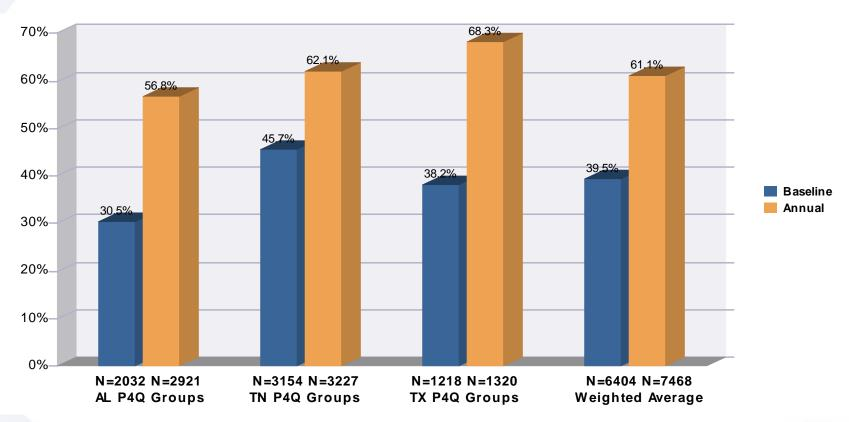
RESULTS

- Quality has uniformly improved
- Significant gap remains
- Plateau without systems
- Utilization
- Financial Impact
 - Short Term
 - Long Term



AL-TN-TX Market P4Q Performance Rate

N refers Number of Counted Members





PRELIMINARY RESULTS

Scope: 3 states, 9 practices, 87 physicians, 7,468 patients

Duration: 3 years for 1 group (SMG), 1 year for others

Clinical Measures:	% Improvement
--------------------	---------------

Mammography	68%
Pneumonia	65%
Influenza	192%
Colon CA	27%
Diabetic Eye Exam	93%
Diabetic Foot Exam	378%

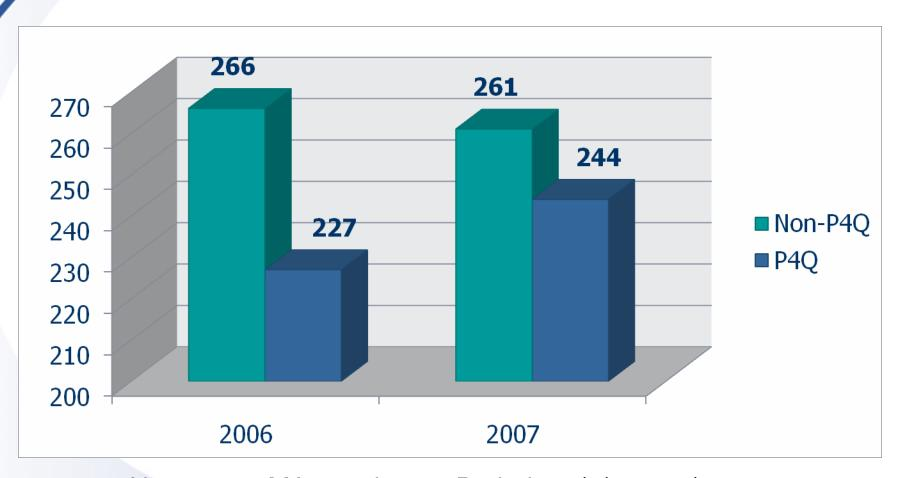
Utilization Benefits: <u>% Improvement</u>

ER Visits per 1,000	7%
Admissions per 1,000	11%
MLR	8%

2008: Expanding to 31 practices, 329 physicians, 27,000+ members

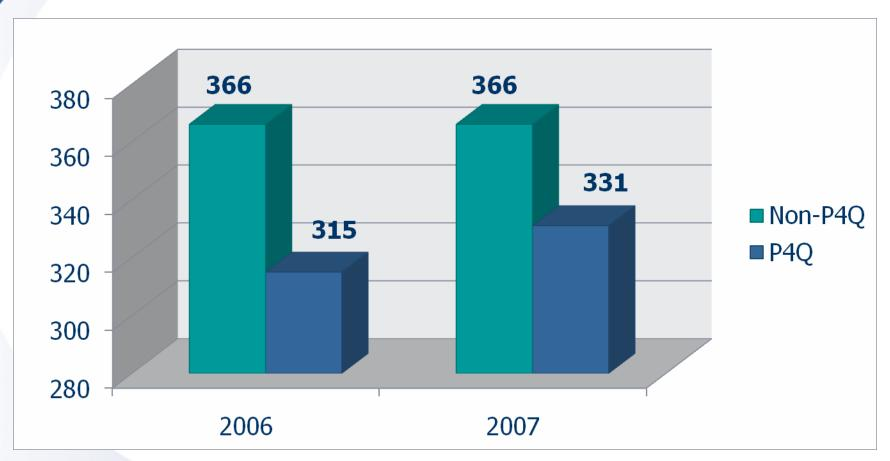


Decrease in Preventable Utilization *ADK*



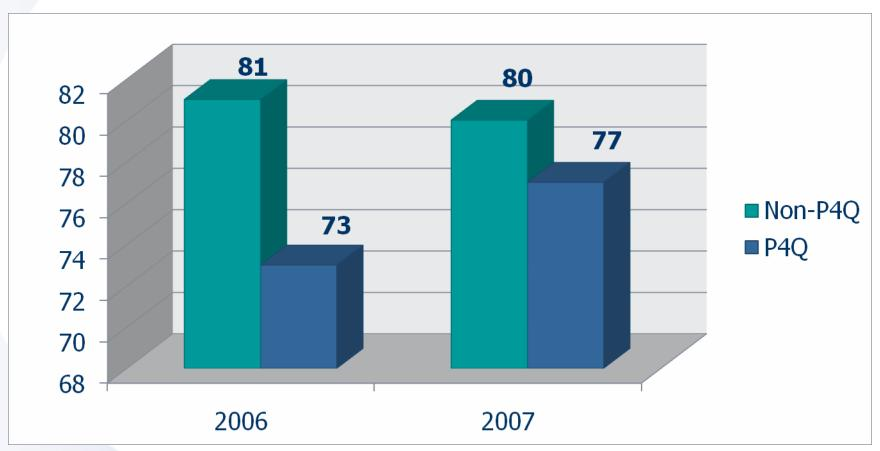
N = 11,000 MA members; Period = 1/1/06 to 7/3107; Six TN P4Q Physician groups

Decrease in Preventable Utilization *ERK*



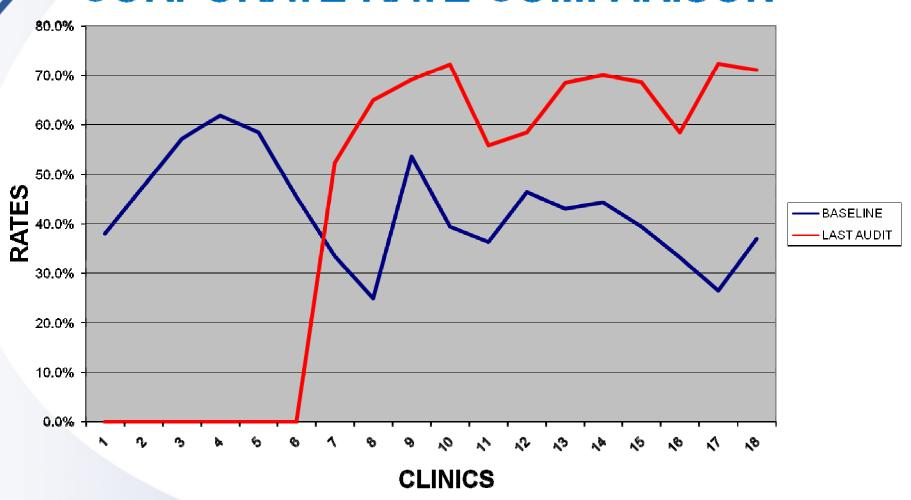
N = 11,000 MA members; Period = 1/1/06 to 7/3107; Six TN P4Q Physician groups Three groups started on or before 1/1/06; Three groups started Q1 '07

Decrease in Preventable Medical Costs

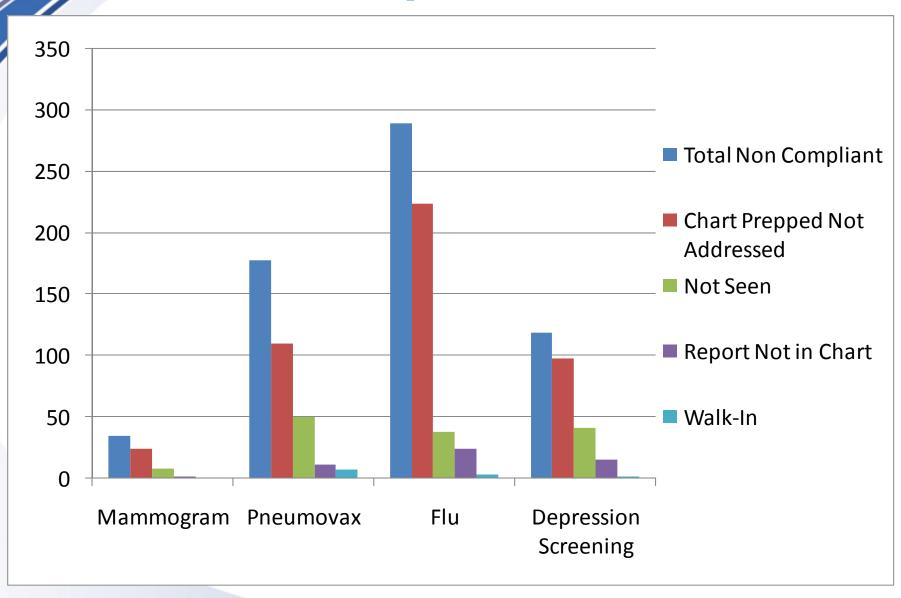


N = 11,000 MA members; Period = 1/1/06 to 7/3107; Six TN P4Q Physician groups Three groups started on or before 1/1/06; Three groups started Q1 '07

CORPORATE RATE COMPARISON



Non Compliant Preventative



TRANSITION to SCALE

ASCENDER

- Data aggregation
- Contemporaneous data
- Decreased audit costs and clinic disruption
- Population based management



TENSION

- Core Values
- Data Source
- Integration with HealthSpring
- Unique work flow physician office

ADJUST without COMPROMISE



ESSENTIALS

- Adequate Bonus: 15%+
- Minimal Impact on Work Flow
- Minimal Financial Burden
- Obvious Value to the Physician Practice and <u>Patient</u>
- Access to Systems and IT Tools
 - No Expense
 - Web Based



